## **Home Sewing Machine Accessories**



# ACCESSORIES CATALOGUE **Home Sewing Machine Accessories** September. 2019 Edition

## How to check your machine model

## **◆**Label on the machine

Check the electrical rating label on the back of the machine.



PSE

## In the case of a label with product code

The product code is the model name. \*Model HC500-00 is not.

## In the case of a label without product code

Model is the model name.

HZL-EX7 JUKI CORPORATION Made by JUKI in China Model HC500-00	<sup>製造番号</sup> 5UAJH00025
JUKI	JUKI 定格電圧 100V 定格消費電力 65W
Model HZL-F600JP JUKI CORPORATION Made by JUKI in China	定格周波数 50/60Hz
	800 501740

JUKI

## Instruction manual

Check the cover of the instruction manual.

# HZL-NX7

INSTRUCTION MANUAL

EN

JUKI

## Machine model series

HZL-NX7	HZL-DX Series	Exceed(F) Series	HZL-G Series	HZL-H Series
HZL-NX7	DX-2000QVP HZL-DX7 HZL-DX5	HZL-F600 HZL-F400 HZL-F300	HZL-G220 HZL-G120 HZL-G210 HZL-G110	HZL-80HP HZL-70HW HZL-60HR
[		HZL-350Z		
HZL-L Series	HZL-K Series	Series	HZL-27Z/29Z	HZL-12Z
HZL-LB5100 HZL-LB5020	HZL-K85 HZL-K65	HZL-357ZP HZL-355ZW HZL-353ZR	HZL-27Z HZL-29Z	HZL-12Z

## **Standard Presser Foot**

This Standard presser foot is used for sewing straight stitches and zigzag stitches. It can be used to sew lightweight to heavyweight materials.

The wide needle entry opening allows this presser foot to be used for a variety of fabrics and applications, from straight stitches to zigzag stitches.




Press the black button to keep the presser foot horizontal in order to smoothly begin sewing at a thick seam.

HZL-NX7	HZL-DX Series	Exceed(F) Series	HZL-G Series	HZL-H Series
40197188	40057923			40165250
HZL-L Series	HZL-K Series	HZL-350Z Series	HZL-27Z/29Z	HZL-12Z
40169908	40051131	40151600	40051131	40130228

## **Overcasting Presser Foot (Overedge Foot)**

This presser foot is used to sew overcasting in order to prevent the cut edges of fabric from fraying.

Sew with the edges of the fabric aligned with the guide. The prong in the opening of the presser foot presses down the edge of the fabric to prevent puckering. In addition, the amount of thread going into the stitching is adjusted by the thread crossing the prong, creating a clean finish with little shrinkage. This presser foot cannot be used to sew zigzag stitches or overcasting by 3-point zigzag.



HZL-NX7	HZL-DX Series	Exceed(F) Series	HZL-G Series	HZL-H Series
40080960			40110163	40145869
HZL-L Series	HZL-K Series	HZL-350Z Series	HZL-27Z/29Z	HZL-12Z
40169900	40117901	40145869	40050948	-

## **Buttonhole Presser Foot**

This presser foot is used to automatically sew buttonholes.



You can sew buttonholes of the appropriate size by simply placing the button in the button holder of the presser foot. (Not available with some sewing machines.)

HZL-NX7	HZL-DX Series	Exceed(F) Series	HZL-G Series	HZL-H Series
40080966			40110162	40165251
HZL-L Series	HZL-K Series	HZL-350Z Series	HZL-27Z/29Z	HZL-12Z
40169879	40117900	40151623	40088436	

## Decorate Stitch Presser Foot (Manual BH Presser Foot/Satin Stitch Foot)

# This presser foot is used for sewing satin stitches, decorative stitches and letters.

The groove along the bottom of this presser foot ensures that the presser foot does not catch on the stitching, ensuring the fabric will be smoothly fed. Use to accurately sew a buttonhole near a thick seam that is hard to reach. Also Used to Manually Create Oversize Buttonholes.



HZL-NX7	HZL-DX Series	Exceed(F) Series	HZL-G Series	HZL-H Series
40112905		A9828-008-0A0	40112905	40145868
HZL-L Series	HZL-K Series	HZL-350Z Series	HZL-27Z/29Z	HZL-12Z
40169901	40130234	40145868	-	

## Zig Zag Presser Foot

This presser foot is used for sewing satin stitches, decorative stitches and letters.



The groove along the bottom of this presser foot ensures that the presser foot does not catch on the stitching, so the fabric will be smoothly fed.

HZL-NX7	HZL-DX Series	Exceed(F) Series	HZL-G Series	HZL-H Series
		-		
	[	1		1
HZL-L Series	HZL-K Series	HZL-350Z Series	HZL-27Z/29Z	HZL-12Z
-	40117722		-	I

## **Button Attaching Presser Foot**

This presser foot is used for holding a button in place and attaching it using the zigzag stitch.

Be sure to first lower the feed dog so the fabric is not fed and adjust the zigzag width so the needle enters the holes in the button.

To create a shank for the button, insert an awl or another similar object into the groove in the presser foot before sewing on the button so that the stitching will create a loop suitable for the thickness of the fabric.

HZL-NX7	HZL-DX Series	Exceed(F) Series	HZL-G Series	HZL-H Series	
	40151630				
HZL-L Series	HZL-L Series HZL-K Series HZL-350Z Series HZL-27Z/29Z				
-	- 40116156 40151630 40116156				



**Feed Dog Cover** 

This cover is used for button attaching or free-motion sewing.

It covers the feed dog so that the material is not fed. Even a sewing machine without a drop feed function, you can attach the buttons or sew free-motion.

HZL-NX7	HZL-DX Series	Exceed(F) Series	HZL-G Series	HZL-H Series
		-		
		1		
HZL-L Series	HZL-K Series	HZL-350Z Series	HZL-27Z/29Z	HZL-12Z
	-		40107933	-

## Zipper Presser Foot

This presser foot is used for closely sewing along the edges of a zipper.

Since this presser foot has a pin on the left side and on the right side for attaching it to the presser foot holder, you can attach this presser foot on either side of the needle, depending on which side of the zipper is being sewn. This presser foot can cleanly sew along the edges of the zipper without hitting the teeth.



HZL-NX7	HZL-DX Series	Exceed(F) Series	HZL-G Series	HZL-H Series
	40151622			
HZL-L Series	HZL-12Z			
40169903	40117903	40151622	40050946	40152343

## Adjustable Zipper Foot

This presser foot is used for closely sewing along the edges of a zipper or piping cord.



The position of the adjustable zipper presser foot can be changed over to the right and left of the needle to allow the sewing machine to sew the material while avoiding its thicker part such as a zipper.

HZL-NX7	HZL-DX Series	Exceed(F) Series	HZL-G Series	HZL-H Series
-	40206252			
HZL-L Series	HZL-K Series HZL-350Z Series HZL-27Z/29Z HZL-12Z			
-	40206252			



sser foot is placed at its center, so the stable feed of the material is ensured.					
HZL-NX7	HZL-DX Series	Exceed(F) Series	HZL-G Series	HZL-H Series	
	-				
HZL-L Series	HZL-K Series	HZL-350Z Series	HZL-27Z/29Z	HZL-12Z	
		-			

## sewing piping and D-ring that has a more height than the fabrics. Since the width of the narrow zipper foot is small, the operator can easily

**Narrow Zipper Foot** 

observe the material during sewing. It has two (right and left) recesses on its undersurface, you can sew higher portions of the material while avoiding those portions. Both the right and left sides of the zipper can be sewn only by changing the position of the needle base line. The mounting portion of this presser for

This presser foot is used for sewing the very edge of the zipper, and

Invisib	le Zip	per	Foot

HZL-LS

This presser foot is used for inserting a concealed zipper.

Since this presser foot lifts the teeth of the zipper as they are fed through the

groove along the bottom of the presser foot, you can closely sew along the edges of the zipper teeth.

HZL-NX7	HZL-DX Series	Exceed(F) Series	HZL-G Series	HZL-H Series
	-			
HZL-L Series	HZL-12Z			
-				

## Blind Stitch Presser Foot (Blind Hem Foot)

This presser foot is used for sewing blind hem stitches, which are sewn along the hems of pants and skirts to be invisible from the right side of the fabric.

By sewing with the fabric fold aligned on the guide of this presser foot, only a few threads of the fabric will be uniformly caught in the stitch. Adjust the needle entry point or guide position according to the fabric before sewing.



You can also use this presser foot as a guide when changing the needle position for hemstitching in a straight line.

HZL-NX7	HZL-DX Series	Exceed(F) Series	HZL-G Series	HZL-H Series		
40112904		40080961	40112904	40145872		
HZL-L Series	HZL-K Series	HZL-350Z Series	HZL-27Z/29Z	HZL-12Z		
40169902	40117902	40145872	40050947	-		





## **Smooth Presser Foot**

This presser foot is used for materials that do not feed well and are difficult to sew, such as vinyl-coated fabric and leather.

This presser foot, made of a fluorocarbon resin, smoothly feeds even vinylcoated material and leather fabrics which may stick to a standard presser foot and are difficult to sew.

HZL-NX7	HZL-DX Series	Exceed(F) Series	HZL-G Series	HZL-H Series	
	40079312				
HZL-L Series	HZL-L Series HZL-K Series HZL-350Z Series HZL-27Z/29Z				
-	40079312		-		

## **Roller Foot**

This presser foot is used for materials that do not feed well, such as vinyl-coated fabric, leather and terry cloth.

The rollers at the front and back of this presser foot prevent it from sticking to or bunching fabrics for perfect seams.

HZL-NX7	HZL-DX Series	Exceed(F) Series	HZL-G Series	HZL-H Series	
40117711					
HZL-L Series	HZL-K Series	HZL-350Z Series	HZL-27Z/29Z	HZL-12Z	
-	40117711				

## Rolled Hemming Presser Foot

This presser foot is used for sewing the edge of fabric while folding it twice to a narrow width about 1/8" (3 mm).

The spiral guide of this presser foot rolls the edge of the fabric to create a narrow rolled hem.

This presser foot can be used on light-weight to medium-weight fabric. Since the fabric can be uniformly folded twice without ironing, this presser foot is useful for finishing ruffles and handkerchief edges.

HZL-NX7	HZL-DX Series	Exceed(F) Series	HZL-G Series	HZL-H Series		
	40145870					
HZL-L Series	HZL-L Series HZL-K Series HZL-350Z Series HZL-27Z/29Z					
-	40117710	40145870	40117710	40141258		







This presser foot is stitch while folding						
The spiral guide of this presser foot rolls the edge of the fabric while the narrow rolled hem is sewn with a zigzag stitch. This presser foot can sew thin and solid edging.						
HZL-NX7	HZL-DX Series	Exceed(F) Series	HZL-G Series	HZL-H Series		
HZL-NX7		Exceed(F) Series	HZL-G Series	HZL-H Series		

## **Straight Stitch Presser Foot**

This presser foot is used for sewing the straight stitch with the center needle position.

The guidelines on the right side at the front of the presser foot allow you to check the positions at about 0.1",0.2",0.3" (3, 5 or 7 mm) from the needle. Since the needle drops into a small round opening, the seam is stabilized to create a perfect straight stitch.

HZL-NX7	HZL-DX Series	Exceed(F) Series	HZL-G Series	HZL-H Series
40201410		-		40145874
HZL-L Series	HZL-K Series	HZL-350Z Series	HZL-27Z/29Z	HZL-12Z
-	40116154	40145874	-	

## **Binder Presser Foot**

This presser foot is used for folding bias tape in four while edging fabric at a width of about 0.2" (5 mm).

After tape with a width of about 0.75" to 1.0" (22 to 25 mm) is passed through the guide, this presser foot creates double-fold tape with a width of about 0.2" (5 mm) and sews it to bind the fabric.

Single-fold tape with a width of about 0.4" to 0.5"(10 to 13 mm) can also be used.

You can move the guide to the left or right to adjust the needle entry point.

HZL-NX7	HZL-NX7 HZL-DX Series Exceed(F) Series HZL-G Series					
	40080954					
HZL-L Series	HZL-L Series HZL-K Series HZL-350Z Series HZL-27Z/29Z					
- · · ·						



**Pintuck Foot Narrow** 

This presser foot is used for sewing narrow pintucks on blouses and handkerchiefs using two needles.

When sewing pintucks in parallel, the 9 slits on the bottom of the presser foot can be used as a guide.

Pintucks are suited to light-weight soft materials.

Pintucks of stable shape can be produced while putting a cord in each pintuck.

HZL-NX7	HZL-DX Series	Exceed(F) Series	HZL-G Series	HZL-H Series
40206244			-	40206244
HZL-L Series	HZL-K Series	HZL-350Z Series	HZL-27Z/29Z	HZL-12Z
-		40206244	-	-


## Pintuck Foot Wide

This presser foot is used for sewing wide pintucks on blouses and handkerchiefs using two needles.

When sewing pintucks in parallel, the 7 slits on the bottom of the presser foot can be used as a guide.

Pintucks are suited to light-weight soft materials.

Pintucks of stable shape can be produced while putting a cord in each pintuck.



HZL-NX7	HZL-DX Series	Exceed(F) Series	HZL-G Series	HZL-H Series		
	40206248	-	40206248			
HZL-L Series	HZL-K Series	HZL-350Z Series	HZL-27Z/29Z	HZL-12Z		
-		40206248	-	-		

## Walking Foot

This presser foot is used for stretch fabrics (such as knits), hard-to-feed materials (such as vinyl-coated fabric) and unevenly fed material (such as quilting or fabric with a nap).



This presser foot is equipped with an upper feed dog that works together with the feed dog of the sewing machine to feed the material in order to prevent bunched stitching and uneven feeding.

By inserting the quilt guide bar, this presser foot can be used to quilt equally spaced seams.

HZL-NX7	HZL-DX Series	Exceed(F) Series	HZL-G Series	HZL-H Series	
-		40145876			
HZL-L Series	HZL-K Series	HZL-350Z Series	HZL-27Z/29Z	HZL-12Z	
40169917	40117721*	40145876		-	
* Cannot use with quilt	* Cannot use with quilt guide				

## **Patchwork Presser Foot**

# This presser foot is used for piecing together patchwork with a seam allowance of 1/4" (6.4 mm) or 1/8" (3.2 mm).

Always ensure needle is set to center straight stitch. Align the edge of the fabric with the outer presser foot guide for a seam allowance of 1/4" or with the inner presser foot guide for a seam allowance of 1/8".

There are also marks at a 1/4" spacing at the front and back of the presser foot, allowing you to see the width of the seam allowance before and after needle entry.

_	
ic	
ric er	
t,	

HZL-NX7	HZL-DX Series	Exceed(F) Series	HZL-G Series	HZL-H Series
40197827	40197827 40080959			-
HZL-L Series	HZL-K Series	HZL-350Z Series	HZL-27Z/29Z	HZL-12Z
-	40117712	-	40117712	-

## 1/4" Guide Foot

This presser foot is used for piecing together patchwork with a seam allowance of 1/4" (6.4 mm).

Always ensure needle is set to center straight stitch. Align the edge of the fabric with the presser foot guide to easily sew with a seam allowance of 1/4" (6.4 mm).

Since the needle drops into a small round opening, the seam is stabilized to create a perfect straight stitch.

· · · · · · · · · · · · · · · · · · ·	-			
HZL-NX7	HZL-DX Series	Exceed(F) Series	HZL-G Series	HZL-H Series
40197829	40164071			-
HZL-L Series	HZL-K Series	HZL-350Z Series	HZL-27Z/29Z	HZL-12Z
		_		

## 7mm Guide Foot

This presser foot is used for piecing together patchwork with a seam allowance of 7 mm.



Always ensure needle is set to center straight stitch. Align the edge of the fabric with the presser foot guide to easily sew with a seam allowance of 7 mm. Since the needle drops into a small round opening, the seam is stabilized to create a perfect straight stitch.

HZL-NX7	HZL-DX Series	Exceed(F) Series	HZL-G Series	HZL-H Series
40197832		-		
HZL-L Series	HZL-K Series	HZL-350Z Series	HZL-27Z/29Z	HZL-12Z
		-		

## **Presser Foot with Guide**

# The marks at a 0.07" (2 mm) spacing on this presser foot can be used as guides for stitching.

On the right side of the presser foot, there are guidelines at a 2 mm spacing from 0 to 2 cm from the center of the needle entry opening (center needle position).

This presser foot is useful when sewing parallel straight or decorative stitching.

HZL-NX7	HZL-DX Series	Exceed(F) Series	HZL-G Series	HZL-H Series
	-			
HZL-L Series	HZL-K Series	HZL-350Z Series	HZL-27Z/29Z	HZL-12Z
		-		

## **Edge Sewing Presser Foot**

This presser foot is used for stitching seam lines, such as with Stitchin-the-ditch sewing for patchwork quilts and concealed seams on clothes.



The long guide at the center of the presser foot fits perfectly in the seam line to stabilize stitching.

You can also use this presser foot as a guide when changing the needle position for hemstitching in a straight line.

HZL-NX7	HZL-DX Series	Exceed(F) Series	HZL-G Series	HZL-H Series
	-			
	-			
HZL-L Series	HZL-K Series	HZL-350Z Series	HZL-27Z/29Z	HZL-12Z
		_		

## **Compact Guide Edge Sewing Foot**

This presser foot is used for patchwork quilting, edge stitching during dressmaking (in the case of sewing waistbands and neckbands), outline quilting and single lap stitching.



This presser foot has a shorter guide at its center. With this shorter guide, smoother feed of the material is promised. Furthermore, it is expected to reduce uneven material feed. The marks on the left side of the presser foot will be the guide for the outline quilting. By changing the needle base line, you can sew the single lap stitching with ease.

HZL-NX7	HZL-DX Series	Exceed(F) Series	HZL-G Series	HZL-H Series
	-			
HZL-L Series	HZL-K Series	HZL-350Z Series	HZL-27Z/29Z	HZL-12Z
		-		

**Quilt Presser Foot** 

## This presser foot is used for free-motion quilting.



With the feed dogs lowered, you can freely move the fabric to draw using stitching.

Use the screw to adjust the height of the presser foot according to the thickness of the fabric, so the fabric moves smoothly.

HZL-NX7	HZL-DX Series	Exceed(F) Series	HZL-G Series	HZL-H Series
40224352*	40177011			-
HZL-L Series	HZL-K Series	HZL-350Z Series	HZL-27Z/29Z	HZL-12Z
		_		

\* Always use with adapter shank Part No. 40207583

## **Quilt Presser Foot (for Ruler)**

This presser foot is used for free-motion quilting using a ruler.



With a distance of 1/4" (6.5 mm) from the needle entry point to the outer edge of the presser foot, sew using a ruler as a guide. The front of the presser foot is lowered, making it easier to see the needle area.

Adjust the height of the presser foot according to the thickness of the fabric.

HZL-NX7	HZL-DX Series	Exceed(F) Series	HZL-G Series	HZL-H Series
40197266	40201927			-
HZL-L Series	HZL-K Series	HZL-350Z Series	HZL-27Z/29Z	HZL-12Z
		-		

## **Quilt Presser Foot (Open Type)**

This presser foot for free-motion sewing is open at the front so that the needle area is easy to see.



Use the screw to adjust the height of the presser foot according to the thickness of the fabric, so the fabric moves smoothly.

HZL-NX7	HZL-DX Series	Exceed(F) Series	HZL-G Series	HZL-H Series
40224355*		-		
HZL-L Series	HZL-K Series	HZL-350Z Series	HZL-27Z/29Z	HZL-12Z
	•	-		

\* Always use with adapter shank Part No. 40207583

## Quilt Presser Foot (Zigzag Type)

## This presser foot is used for free-motion sewing with zigzag stitches.

The wide needle entry opening allows this presser foot to be used for freemotion sewing with zigzag stitches.

Since the presser foot moves up and down together with the movement of the needle, thick seams can easily be crossed.

HZL-NX7	HZL-DX Series	Exceed(F) Series	HZL-G Series	HZL-H Series	
40080953*		40145873			
HZL-L Series	HZL-K Series	HZL-350Z Series	HZL-27Z/29Z	HZL-12Z	
40169916 40052013 40145873 -					
* Always use with adapter shank Part No. 40207583					

## **Open Toe Presser Foot**

This presser foot is used for stitching appliqués or designs.



The wide opening at the front of this presser foot makes appliqués and designs easy to see, which is useful for curvy decorative stitching. The groove along the bottom of this presser foot ensures that the presser foot does not catch on the stitching, so the fabric will be smoothly fed.

HZL-NX7	HZL-DX Series	Exceed(F) Series	HZL-G Series	HZL-H Series
	-			
		-		
HZL-L Series	HZL-K Series	HZL-350Z Series	HZL-27Z/29Z	HZL-12Z
		-		

## **Applique Presser Foot**

This presser foot is used for stitching appliqués or designs.



Since the front and back of this presser foot are short and transparent, appliqués and designs are easy to see, and you can easily sew sharp curves. The pin at the back keeps the presser foot horizontal, stabilizing it even when sewing appliqués.

HZL-DX Series	Exceed(F) Series	HZL-G Series	HZL-H Series	
40080951				
HZL-K Series	HZL-350Z Series	HZL-27Z/29Z	HZL-12Z	
-				
	4008	40080951 HZL-K Series HZL-350Z Series	40080951 HZL-K Series HZL-350Z Series HZL-27Z/29Z	



This presser foot is	s used for sewing or	າ strands of pearls or	r beads.	
shaped groove in the stitch.	e center of the presser also be used for sewin	liameter of 4 mm throu foot, and then sew wit ng on thick cording, bra	h a zigzag	
	HZL-DX Series	Exceed(F) Series	HZL-G Series	HZL-H Series
HZL-NX7				
HZL-NX7	4008	0956		-

## Fringe Foot

This presser foot is used for forming loops or fringes to decorate workpieces.



This foot has a claw at its center. It is used for forming loops by laying the thread over the claw. This presser foot can be used for sewing decorative stitches on workpieces by making three-dimensional thread loops and fringes on the edge of the fabric with your favorite threads.

HZL-NX7	HZL-DX Series	Exceed(F) Series	HZL-G Series	HZL-H Series	
	40219620				
HZL-L Series	HZL-K Series	HZL-350Z Series	HZL-27Z/29Z	HZL-12Z	
	·	-			

# Cording and Embroidery Presser Foot

This presser foot is used for free-motion sewing of cording.



This presser foot has a hole for supplying cording to be sewn over. With the feed dog lowered, you can freely move the fabric to create simple embroidery with cording.

HZL-NX7	HZL-DX Series	Exceed(F) Series	HZL-G Series	HZL-H Series
40224357*		40177016		-
HZL-L Series	HZL-K Series	HZL-350Z Series	HZL-27Z/29Z	HZL-12Z
		-		

\* Always use with adapter shank Part No. 40207583

# 14

## **Cording Presser Foot (for 3 Cords)**

## This presser foot is used for sewing on up to three thin decorative cords or embroidery threads.

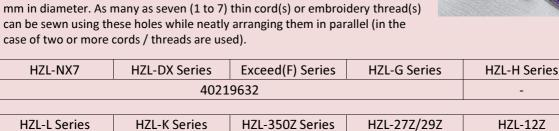
Pass threads through the three channels in front of the needle entry opening and sew them with the three-point zigzag stitch or decorative stitches in order to create three-dimensional decorations.

HZL-NX7	HZL-DX Series	Exceed(F) Series	HZL-G Series	HZL-H Series
	40145871			
HZL-L Series	HZL-K Series	HZL-350Z Series	HZL-27Z/29Z	HZL-12Z
	-	40145871	-	-

## **7 Hole Cording Foot**

With this presser foot, you can enjoy sewing of 3-dimensional decorative stitches using thin cords or embroidery threads (up to seven cords / threads) together.

This presser foot is provided with seven cord insertion holes of approximately 1



## **Gathering Foot**

This presser foot automatically creates gathers in the fabric.

Change the stitch length, thread tension and presser foot pressure to adjust the amount of fabric that is gathered.

You can also use this presser foot to sew two pieces of fabric together while creating gathers in only the lower piece.

HZL-NX7	HZL-DX Series	Exceed(F) Series	HZL-G Series	HZL-H Series
-	40215902			
HZL-L Series	HZL-K Series	HZL-350Z Series	HZL-27Z/29Z	HZL-12Z
-	40215902	40145875	40215902	







**Adapter Shank** 

# Detach the presser foot holder and use it for the presser foot to be used.

Can be used with the Quilt Presser Foot, Quilt Presser Foot (Open Type), Quilt Presser Foot (Zigzag Type), Cording and Embroidery Presser Foot and Gathering Foot.



HZL-NX7	HZL-DX Series	Exceed(F) Series	HZL-G Series	HZL-H Series
40207583		-		
HZL-L Series	HZL-K Series	HZL-350Z Series	HZL-27Z/29Z	HZL-12Z
		-		

## Quilt Guide

This guide is used for sewing equally spaced rows of stitching.



Insert this guide into the hole of the presser foot holder or the walking foot, and then sew while lightly tracing this guide along stitching. Adjust the spacing of the stitching by changing how far this guide is inserted.

HZL-NX7	HZL-DX Series	Exceed(F) Series	HZL-G Series	HZL-H Series
40190227		A9833-550-0A0		40151624
HZL-L Series	HZL-K Series	HZL-350Z Series	HZL-27Z/29Z	HZL-12Z
40169918	A9833-550-0A0	40151624	-	-

## Twin Needle

You can sew straight lines and decorative patterns in parallel with two needles with 0.07" (2 mm) spacing.



For beautiful decorative stitches two threads can be a perfect addition. Also it is used for sewing pintucks with the pintuck feet. Set the sewing machines with 2 needle settings with optional functions. Not all stiches are approved for twin needle design.

HZL-NX7	HZL-DX Series	Exceed(F) Series	HZL-G Series	HZL-H Series	
40083061			-	40145877	
HZL-L Series	HZL-K Series	HZL-350Z Series	HZL-27Z/29Z	HZL-12Z	
-		40145877	-		

## Auxiliary Spool Pin (Additional Spool Pin)

This spool pin is used when another thread spool is needed for twin needle sewing or bobbin winding.



Use this spool pin with a thread spool for twin needle sewing, spare machine threading or bobbin winding.

HZL-NX7	HZL-DX Series	Exceed(F) Series	HZL-G Series	HZL-H Series
40080967			-	40165254
HZL-L Series	HZL-K Series	HZL-350Z Series	HZL-27Z/29Z	HZL-12Z
40169872	-	40151633	-	

## **Stitch Area Magnifier**

This magnifier allows the needle area to be enlarged by approximately 1.4 times, making it easier to see.



This is useful for viewing the needle area or performing intricate operations.

HZL-NX7	HZL-DX Series	Exceed(F) Series	HZL-G Series	HZL-H Series
4016	40164074		-	
HZL-L Series	HZL-K Series	HZL-350Z Series	HZL-27Z/29Z	HZL-12Z
		-		·

## **Thread Stand**

This additional thread stand can be used with large cross-wound cone style thread.

The specially designed thread guide that is also installed smoothly pulls the thread straight up.

When placing the hard case on the sewing machine, this thread stand and thread guide can be removed in a single step.

HZL-NX7	HZL-DX Series	Exceed(F) Series	HZL-G Series	HZL-H Series
40208049	40163897		-	
HZL-L Series	HZL-K Series	HZL-350Z Series	HZL-27Z/29Z	HZL-12Z
-				



## **Throat Plate for Straight Stitch**

This needle plate designed specifically for straight stitching allows you to sew beautiful straight stitches.

This needle plate is used to sew the straight stitch with the center needle position.

Creates perfect needle feed for light weight fabrics or corner to corner stitching in patchwork piecing.

HZL-NX7	HZL-DX Series	Exceed(F) Series HZL-G Series		HZL-H Series	
40205310	-	- 40080968		-	
HZL-L Series HZL-K Series H		HZL-350Z Series	HZL-27Z/29Z	HZL-12Z	

\* HZL-G210/G110 Part No. 40080968 & 40064685(hook cover)

## Magnetic Gauge

This gauge is used as a guide for the edge of the fabric when sewing with a fixed seam allowance. A magnet allows you to easily reposition the gauge.

A strong magnet holds this gauge in place on the needle plate. This gauge can also be used on household sewing machines with a metal needle plate.

_		[			
_	HZL-NX7	HZL-DX Series	Exceed(F) Series	HZL-G Series	HZL-H Series
	A9848-D25-0A0				
_					
	HZL-L Series	HZL-K Series	HZL-350Z Series	HZL-27Z/29Z	HZL-12Z
_			A9848-D25-0A0		

## Ruler Kit (HZL type)

This quilting ruler is used for creating a pattern while stitching along with the quilt presser foot (for ruler).



Various patterns can be formed by combining basic lines and shapes. This kit contents straight, wave, hexagon, circle, feather shapes. Be sure to use this kit together with the presser foot for ruler. The thickness of these rulers are 3mm.

HZL-NX7	HZL-DX Series	Exceed(F) Series	HZL-G Series	HZL-H Series	
	-				
HZL-L Series	HZL-K Series	HZL-350Z Series	HZL-27Z/29Z	HZL-12Z	
-					



**Ruler Set** This quilting ruler is used for creating a pattern while stitching along with the quilt presser foot (for ruler). Various patterns can be formed by combining basic lines and shapes. This kit contents straight, wave, hexagon, circle, feather shapes. Be sure to use this kit together with the presser foot for ruler. The kit contents and shapes may differ. **HZL-DX** Series Exceed(F) Series **HZL-G Series HZL-H Series** HZL-NX7 Please contact your local JUKI dealer **HZL-L** Series HZL-K Series HZL-350Z Series HZL-27Z/29Z HZL-12Z \_

## Wide Table

This table enlarges the work surface, allowing you to comfortably sew large projects.

After removing the auxiliary bed, this table can easily be installed by fitting it into place.

HZL-NX7	HZL-DX Series	Exceed(F) Series	HZL-G Series	HZL-H Series
40205305		J-H/TABLE		
HZL-L Series	HZL-K Series	HZL-350Z Series	HZL-27Z/29Z	HZL-12Z
J-L/TABLE	J-E/TABLE	J-H/TABLE	-	

## **Foot Controller with Foot Switch Function**

This controller can be used to start/stop sewing and adjust the sewing speed with your foot.

Controlling the sewing machine with your foot leaves both of your hands free while sewing. You can trim threads and or do another operations by pressing on the another switch of the foot controller.

HZL-NX7	HZL-DX Series	Exceed(F) Series	HZL-G Series	HZL-H Series	
40205287	4014	4123		-	
HZL-L Series	HZL-K Series	HZL-350Z Series	HZL-27Z/29Z	HZL-12Z	





**Foot Switch Stopper** 

This stopper can be used for disabling the foot switch of the foot controller.

Installing this stopper on the foot controller disables the function that is activated by stepping on the controller with your heel.

HZL-NX7	HZL-DX Series	Exceed(F) Series	HZL-G Series	HZL-H Series		
-	40165358			-		
HZL-L Series	HZL-K Series	HZL-350Z Series	HZL-27Z/29Z	HZL-12Z		
		-				

## **Foot Controller**

This controller can be used to start/stop sewing and adjust the sewing speed with your foot.



Controlling the sewing machine with your foot leaves both of your hands free while sewing.

HZL-NX7	HZL-DX Series	Exceed(F) Series	HZL-G Series	HZL-H Series	
	-	40107483*	40165257		
HZL-L Series	HZL-K Series	HZL-350Z Series HZL-27Z/29Z HZL-12Z			
40169914	40117706	Please contact your local JUKI dealer			
* 40119192 for Korean version					

**Knee-lifting Lever** 

Increase efficiency by using your knees to lift and lower the presser foot without using Your hands.



Using your knee to push the lever to the right raises the presser foot, and when you return it will lower the presser foot.

HZL-NX7	HZL-DX Series	Exceed(F) Series	HZL-G Series	HZL-H Series	
40070255				-	
HZL-L Series	HZL-K Series	HZL-350Z Series	HZL-27Z/29Z	HZL-12Z	

These bobbins are designed specifically for JUKI household sewing machines.



Since the bobbin type differs depending on your sewing machine model, be sure to use the bobbin designed for your machine.

HZL-NX7	NX7 HZL-DX Series Exceed(F) Series HZL-G Series		HZL-H Series	
	40151627			
HZL-L Series	HZL-K Series	HZL-350Z Series	HZL-27Z/29Z	HZL-12Z
40177365	A9834-030-0A0	40151627	A9834-030-0A0	40130125

## **Advanced Quilter's Kit**

This set of presser feet is created specialty quilting and sewing as you advance in your sewing.

This set contains the following: Edge Sewing Presser Foot, Quilt Presser Foot (Open Type), Quilt Presser Foot (Zigzag Type), Open Toe Presser Foot, Appliqué Presser Foot, Pearl Attaching Presser Foot

Té	AFE	E.F.	tel.	
		-	-	

HZL-NX7	HZL-DX Series	Exceed(F) Series	HZL-G Series	HZL-H Series
-		-		
HZL-L Series	HZL-K Series	HZL-350Z Series	HZL-27Z/29Z	HZL-12Z
	·	-		

## Heavy User Kit

This set of versatile and useful presser feet that will meet the needs of even advanced everyday users.



This set contains the following: Button Attaching Presser Foot, Invisible Zipper Foot, Rolled Hemming Presser Foot, Binder Presser Foot, Presser Foot with Guide, Cording and Embroidery Presser Foot

HZL-NX7	HZL-DX Series	Exceed(F) Series	HZL-G Series	HZL-H Series	
-	- 40091175				
HZL-L Series	HZL-K Series	HZL-350Z Series	HZL-27Z/29Z	HZL-12Z	
-					

## **Creative Set**

## This set of presser feet and bobbins are perfect for creative embellishment with your sewing machine.



This set contains the following: Appliqué Presser Foot, Cording and Embroidery Presser Foot, Pearl Attaching Presser Foot, Cording Presser Foot (for 3 Cords), Presser Foot with Guide, Open Toe Presser Foot, Bobbin x5

HZL-DX Series Exceed(F) Series HZL-G S		HZL-G Series	HZL-H Series
	-		
HZL-K Series	HZL-350Z Series	HZL-27Z/29Z	HZL-12Z
	-		
		40183638 HZL-K Series HZL-350Z Series	40183638 HZL-K Series HZL-350Z Series HZL-27Z/29Z

## Home Sewing Machine Accessories List

Accessories List			Exceed(F)		
	HZL-NX7	HZL-DX Series	Series	HZL-G Series	HZL-H Series
	HZL-NX7	DX-2000QVP HZL-DX7 HZL-DX5	HZL-F600 HZL-F400 HZL-F300	HZL-G220 HZL-G120 HZL-G210 HZL-G110	HZL-80HP HZL-70HW HZL-60HR
Standard Presser Foot	40197188		40057923		40165250
Overcasting Presser Foot (Overedge Foot)		40080960		40110163	40145869
Buttonhole Presser Foot		40080966		40110162	40165251
Decorate Stitch Presser Foot (Manual BH Presser Foot/Satin Stitch Foot)	4011	.2905	A9828-008- 0A0	40112905	40145868
Zig Zag Presser Foot			_		
Button Attaching Presser Foot		4008	80969		40151630
Feed Dog Cover			-		
Zipper Presser Foot	A9823-010-0A0			40151622	
Adjustable Zipper Foot	- 40206252				
Narrow Zipper Foot	40219624			-	
Invisible Zipper Foot	40080955				_
Blind Stitch Presser Foot (Blind Hem Foot)	4011	40112904 40080961 40112904			40145872
Smooth Presser Foot	40079312			-	
Roller Foot			40117711		
Rolled Hemming Presser Foot		4008	80958		40145870
Hemming Presser Foot for Zigzag		4008	80957		-
Straight Stitch Presser Foot	40201410 —		40145874		
Binder Presser Foot	40080954			_	
Pintuck Foot Narrow	40206244 —			40206244	
Pintuck Foot Wide	40206248 —			40206248	
Walking Foot	-		40080963	·	40145876
Patchwork Presser Foot	40197827		40080959		_

	HZL-NX7	HZL-DX Series	Exceed(F) Series	HZL-G Series	HZL-H Series
	HZL-NX7	DX-2000QVP HZL-DX7 HZL-DX5	HZL-F600 HZL-F400 HZL-F300	HZL-G220 HZL-G120 HZL-G210 HZL-G110	HZL-80HP HZL-70HW HZL-60HR
1/4" Guide Foot	40197829		40164071		_
7mm Guide Foot			40104071	_	
	40197832		-	_	
Presser Foot with Guide		4008	30952		_
Edge Sewing Presser Foot		4008	80965		-
Compact Guide Edge Sewing Foot		40219628			_
Quilt Presser Foot	40224352 <b>※1</b>	40177011			_
Quilt Presser Foot (for Ruler)	40197266	40201927			_
Quilt Presser Foot (Open Type)	40224355 <b>※1</b>	40177014			_
Quilt Presser Foot (Zigzag Type)	40080953 <mark>※1</mark>	40080953			40145873
Open Toe Presser Foot	40080962				_
Applique Presser Foot	40080951				_
Pearl Attaching Presser Foot		40080956			
Fringe Foot		4021	.9620		-
Cording and Embroidery Presser Foot	40224357 <b>※1</b>		40177016		_
Cording Presser Foot (for 3 Cords)		A9829-	880-0A0		40145871
7 Hole Cording Foot		4021	.9632		_
Gathering Foot	-		4021	.5902	
Adapter Shank	40207583	_			
Quilt Guide	40190227	A9833-550-0A0			40151624
Twin Needle		40083061			40145877
Auxiliary Spool Pin (Additional Spool Pin)	40080967 —			_	40165254
Stitch Area Magnifier	4016	54074		_	

X1 Always use with adapter shank Part No. 40207583

	HZL-NX7	HZL-DX Series	Exceed(F) Series	HZL-G Series	HZL-H Series
	HZL-NX7	DX-2000QVP HZL-DX7 HZL-DX5	HZL-F600 HZL-F400 HZL-F300	HZL-G220 HZL-G120 HZL-G210 HZL-G110	HZL-80HP HZL-70HW HZL-60HR
Thread Stand	40208049	40163897		_	
Throat Plate for Straight Stitch	40205310	_	40080968	40080968 <mark>※2</mark>	_
Magnetic Gauge	A9848-D25-0A0				
Ruler Kit (HZL type)		40209956			-
Ruler Set	Please contact your local JUKI dealer	-			1
Wide Table	40205305	J-F/TABLE			J-H/TABLE
Foot Controller with Foot Switch Function	40205287	40144123 —			_
Foot Switch Stopper	_	40165358 —			_
Foot Controller					40165257
Knee-lifting Lever	40070255			_	
Bobbin	001141000000			40151627	
Advanced Quilter's Kit	_	40091174			_
Heavy User Kit	_	40091175			-
Creative Set	_	40183638			_

HZL-G210/G110 Part No. 40080968 & 40064685(hook cover)
40119192 for Korean version

	HZL-L Series	HZL-K Series	HZL-350Z Series	HZL-27Z/29Z	HZL-12Z
	HZL-LB5100 HZL-LB5020	HZL-K85 HZL-K65	HZL-357ZP HZL-355ZW HZL-353ZR	HZL-27Z HZL-29Z	HZL-12Z
Standard Presser Foot	40169908	40051131	40151600	40051131	40130228
Overcasting Presser Foot (Overedge Foot)	40169900	40117901	40145869	40050948	_
Buttonhole Presser Foot	40169879	40117900	40151623	4008	38436
Decorate Stitch Presser Foot (Manual BH Presser Foot/Satin Stitch Foot)	40169901	40130234	40145868	-	_
Zig Zag Presser Foot	-	40117722		-	
Button Attaching Presser Foot	_	40116156	40151630	40116156	_
Feed Dog Cover		_		40107933	-
Zipper Presser Foot	40169903	40117903	40151622	40050946	40152343
Adjustable Zipper Foot	_		4020	)6252	
Narrow Zipper Foot		•	_		
Invisible Zipper Foot	-	40117861		_	
Blind Stitch Presser Foot (Blind Hem Foot)	40169902	40117902	40145872	40050947	_
Smooth Presser Foot	_	40079312		_	•
Roller Foot	_		4011	.7711	
Rolled Hemming Presser Foot	_	40117710	40145870	40117710	40141258
Hemming Presser Foot for Zigzag			_		
Straight Stitch Presser Foot	-	40116154	40145874		_
Binder Presser Foot			_		
Pintuck Foot Narrow	-	-	40206244	-	-
Pintuck Foot Wide	-	_	40206248	-	_
Walking Foot	40169917	40117721 <b>※</b> 4	40145876	-	_
Patchwork Presser Foot	_	40117712	_	40117712	_

**※4** Cannot use with quilt guide

	HZL-L Series	HZL-K Series	HZL-350Z Series	HZL-27Z/29Z	HZL-12Z
	HZL-LB5100 HZL-LB5020	HZL-K85 HZL-K65	HZL-357ZP HZL-355ZW HZL-353ZR	HZL-27Z HZL-29Z	HZL-12Z
			HZL-333ZK		
1/4" Guide Foot			-		
7mm Guide Foot			_		
Presser Foot with Guide			-		
Edge Sewing Presser Foot			_		
Compact Guide Edge Sewing Foot			-		
Quilt Presser Foot	_				
Quilt Presser Foot (for Ruler)	_				
Quilt Presser Foot (Open Type)			-		
Quilt Presser Foot (Zigzag Type)	40169916	40052013	40145873	-	_
Open Toe Presser Foot			_		
Applique Presser Foot			_		
Pearl Attaching Presser Foot			_		
Fringe Foot			_		
Cording and Embroidery Presser Foot			_		
Cording Presser Foot (for 3 Cords)	-	_	40145871	-	_
7 Hole Cording Foot			_	L	
Gathering Foot	_	40215902	40145875	4021	15902
Adapter Shank			_		
Quilt Guide	40169918	A9833-550- 0A0	40151624	-	_
Twin Needle	-	_	40145877	-	_
Auxiliary Spool Pin (Additional Spool Pin)	40169872	_	40151633	-	_
Stitch Area Magnifier			_		

	HZL-L Series	HZL-K Series	HZL-350Z Series	HZL-27Z/29Z	HZL-12Z
	HZL-LB5100 HZL-LB5020	HZL-K85 HZL-K65	HZL-357ZP HZL-355ZW HZL-353ZR	HZL-27Z HZL-29Z	HZL-12Z
Thread Stand			_		
Throat Plate for Straight Stitch	_				
Magnetic Gauge	A9848-D25-0A0				
Ruler Kit (HZL type)	_				
Ruler Set	_				
Wide Table	J-L/TABLE	J-E/TABLE	J-H/TABLE	-	_
Foot Controller with Foot Switch Function	_				
Foot Switch Stopper			_		
Foot Controller	40169914	40117706	Please co	ntact your local J	UKI dealer
Knee-lifting Lever	_				
Bobbin	40177365	A9834-030- 0A0	40151627	A9834-030- 0A0	40130125
Advanced Quilter's Kit			_		
Heavy User Kit	-				
Creative Set			_		